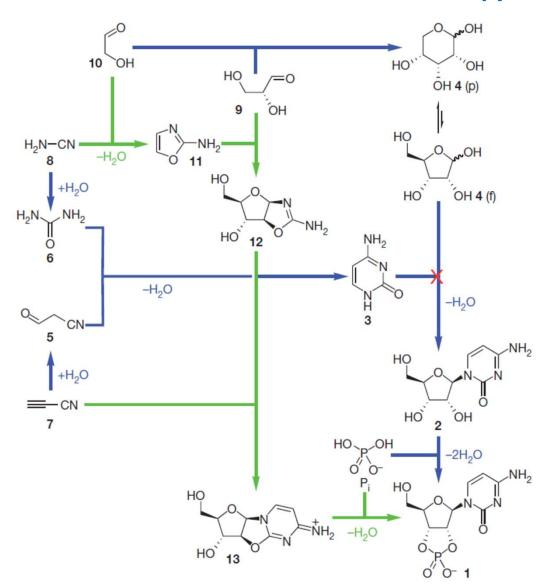
Prebiotic route to pyrimidine nucleotides





Prof. John Sutherland Laboratory of Chemical Biology Cambridge, UK



Dr. Matthew Powner University College London, UK

The origin of small reactive intermediates

Thermal decomposition of cyanoferrates (volcanic):

$$(Na,K)_4[Fe(CN)_6] \xrightarrow{700^{\circ}C} 4(Na/K)CN + Fe(CN)_2$$
 $3Fe(CN)_2 \xrightarrow{700^{\circ}C} Fe_3C + 5C + 3N_2$
 $Fe(CN)_2 \xrightarrow{700^{\circ}C} Fe + 2C + N_2$

$$Ca_{2}[Fe(CN)_{6}] \xrightarrow{660^{\circ}C} 2Ca(CN)_{2} + Fe(CN)_{2}$$

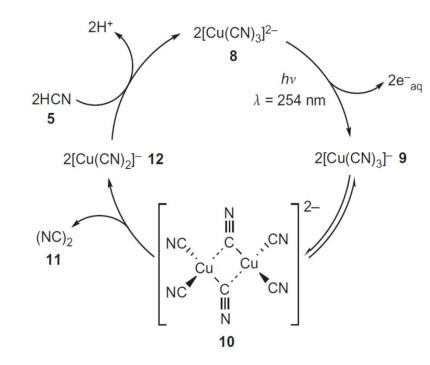
$$Ca(CN)_{2} \xrightarrow{660^{\circ}C} CaNCN + C \xrightarrow{1000^{\circ}C} CaC_{2} + N_{2}$$

$$Mg_{2}[Fe(CN)_{6}] \xrightarrow{315^{\circ}C} 2Mg(CN)_{2} + Fe(CN)_{2}$$

$$Mg(CN)_{2} \xrightarrow{395^{\circ}C} MgCN_{2} + C$$

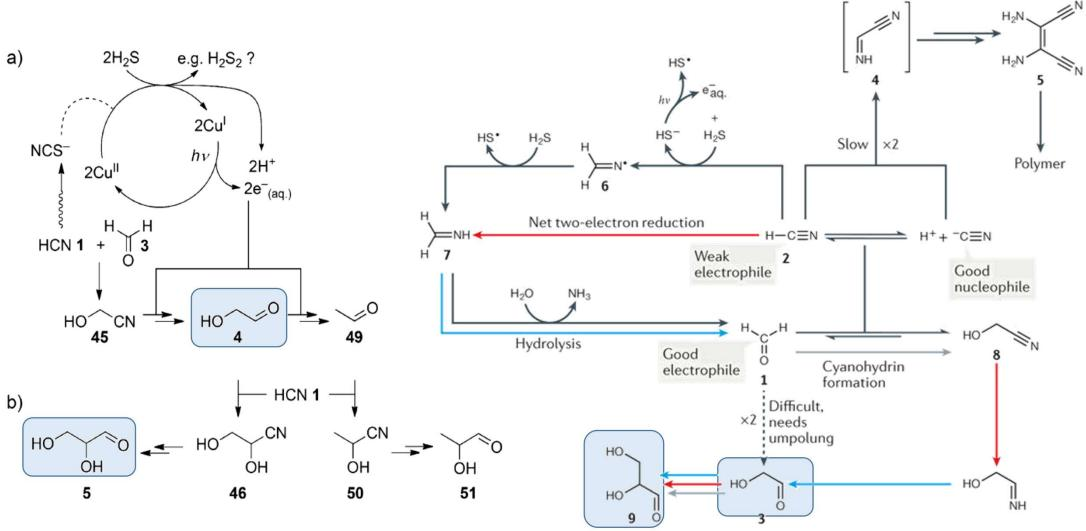
$$3MgCN_{2} \xrightarrow{420^{\circ}C} Mg_{3}N_{2} + 3C + 2N_{2}$$

 $Cu_2S + H_2O + 6CN^-$ → $2[Cu(CN)_3]^{2^-} + HS^- + OH^$ cyanocuprates and HS⁻ are delivered by this process Photoredox cycle based on cyanocuprates may convert HCN into cyanogen



Action of water (bufferred to neutral or slightly acidic) on that mixture produced concentrated HCN solution + cyanamide (from CaNCN) + acetylene (from CaC_2) + ammonia (from Mg_3N_2)

Cyanosulfidic chemistry for the Kiliani-Fischer homologation

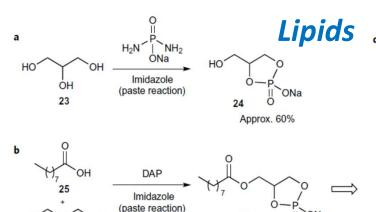


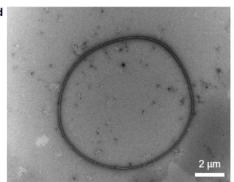
J. Sutherland, *Nature Reviews Chemistry* **2017**, *1*, Article 0012, doi:10.1038/s41570-016-0012

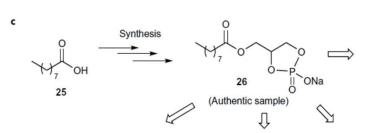
First signs of a linkage between all subsystems through cyanosulfidic chemistry.

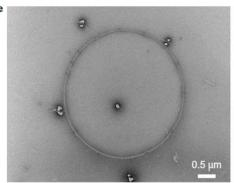
glyceraldehyde 5 is a precursor of pyrimidine nucleotides (RNA), Upon isomerization to 53 and reduction to glycerol 54, it can be phosphorylated to yield phospholipids (from 56 and 57)...

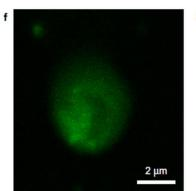
J. D. Sutherland, et al. Nature Chem. 2015, 7, 301-307

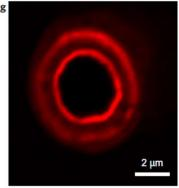


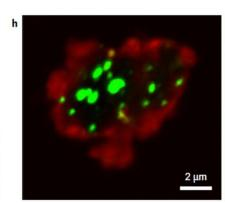












- **d**, TEM image of a sample (15 mg in 1 ml water) from the crude reaction in b, showing the formation of vesicle-like structures with a diameter of \sim 9.2 μ m.
- **e**, TEM image of a sample (1 mg in 1 ml water) of authentic phospholipid 26 from Fig. 2c showing the formation of vesicle-like structures with a diameter of $\sim 3.5 \ \mu m$.
- **f–h**, Confocal laser scanning microscopy fluorescence images of vesicles prepared with authentic phospholipid **26** (1 mg in 0.1 ml water) with dye encapsulation.
- In **f**, green fluorescence indicates hydrophilic pyranine dye encapsulated within the cavity of the liposome.
- In g, red fluorescence indicates rhodamine B dye labelling the bilayer phospholipid membrane of the liposome.
- In **h**, a fluorescence merged image is shown of a phospholipid vesicle prepared with both rhodamine B dye and pyranine dye.

a)
$$2H_2S$$
 e.g. H_2S_2 ?

Cyanosulfidic chemistry

c) First signs of a linkage between all subsystems through cyanosulfidic chemistry.

C) First signs of a linkage between all subsystems through cyanosulfidic chemistry.

C) First signs of a linkage between all subsystems through cyanosulfidic chemistry.

C) Howard of the signs of a linkage between all subsystems through cyanosulfidic chemistry.

C) First signs of a linkage between all subsystems through cyanosulfidic chemistry.

C) Howard of the signs of a linkage between all subsystems through cyanosulfidic chemistry.

C) Howard of the signs of a linkage between all subsystems through cyanosulfidic chemistry.

C) Howard of the signs of a linkage between all subsystems through cyanosulfidic chemistry.

C) Howard of the signs of a linkage between all subsystems through cyanosulfidic chemistry.

C) Howard of the signs of a linkage between all subsystems through cyanosulfidic chemistry.

C) Howard of the signs of a linkage between all subsystems through cyanosulfidic chemistry.

C) Howard of the signs of a linkage between all subsystems through cyanosulfidic chemistry.

C) Howard of the signs of a linkage between all subsystems through cyanosulfidic chemistry.

C) Howard of the signs of a linkage between all subsystems through cyanosulfidic chemistry.

C) Howard of the signs of a linkage between all subsystems through cyanosulfidic chemistry.

C) Howard of the signs of a linkage between all subsystems through cyanosulfidic chemistry.

C) Howard of the signs of a linkage between all subsystems through cyanosulfidic chemistry.

C) Howard of the signs of a linkage between all subsystems through cyanosulfidic chemistry.

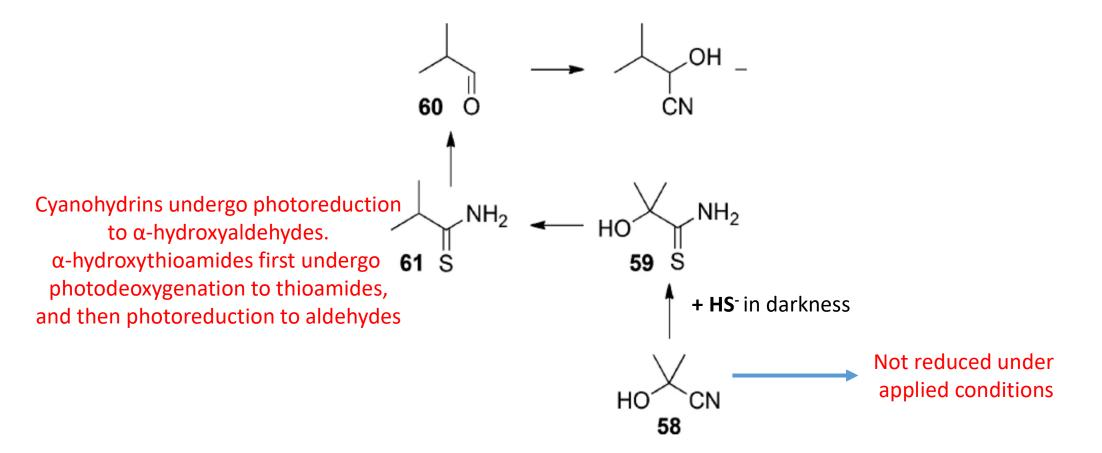
C) Howard of the signs of a linkage between all subsystems through cyanosulfidic chemistry.

C) Howard of the signs of a linkage between all subsystems through cyanosulfidic chemistry.

C) Howard of the signs of a linkage between all subsystems through cyanosulfidic chemistry.

C) Howard of the signs of a linkage between all subsystems through cyanos

Photoredox systems chemistry with hydrosulfide as the stoichiometric reductant. a) (Over-)reduction of glycolonitrile 45 to glycolaldehyde 4 (and acetaldehyde 49), b) reductive homologation of 4 (and 49) to 5 (and 51), c) most of the aldehydes produced by this chemistry as Strecker amino acid precursors (boxed) and the self-destruction (as regards potential Strecker chemistry) of the cyanohydrin 52. J. D. Sutherland, et al. Nature Chem. 2015, 7, 301-307



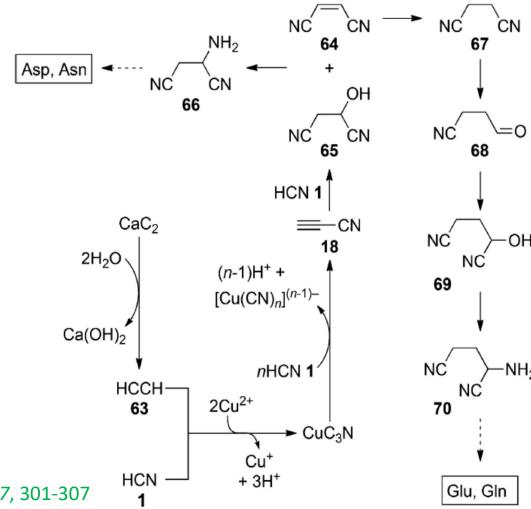
J. D. Sutherland, et al. Nature Chem. 2015, 7, 301-307

First signs of a linkage between all subsystems through cyanosulfidic chemistry.

glyceraldehyde **5** is a precursor of pyrimidine nucleotides (**RNA**), Upon isomerization to **53** and reduction to glycerol **54**, it can be phosphorylated to yield phospholipids (from **56** and **57**)...

The side product — acetone **55** — seems to be meaningful in the potentially prebiotic route for branched **aminoacids**Val and Leu

J. D. Sutherland, et al. Nature Chem. 2015, 7, 301-307



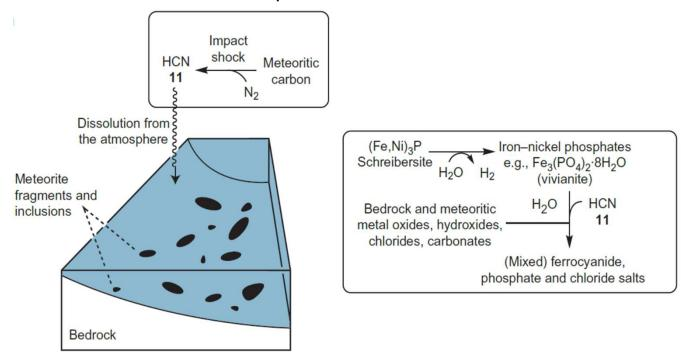
J. D. Sutherland, et al. Nature Chem. 2015, 7, 301-307

Synthesis of cyanoacetylene 18 and reactions leading to amino acid precursors of Asp/Asn and Glu/Gln.

Synthesis of acrylonitrile **71** and reactions leading to amino acid precursors therefrom.

Chemistry in a post-meteoritic-impact scenario.

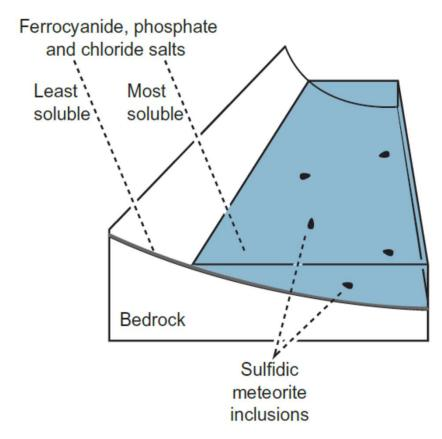
A series of post-impact environmental events are shown along with the chemistry (boxed) proposed to occur as a consequence of these events.



Dissolution of atmospherically produced hydrogen cyanide results in the conversion of vivianite (the anoxic corrosion product of the meteoritic inclusion schreibersite) into mixed ferrocyanide salts and phosphate salts, with counter cations being provided through neutralization and ion-exchange reactions with bedrock and other meteoritic oxides and salts.

Chemistry in a post-meteoritic-impact scenario.

A series of post-impact environmental events are shown along with the chemistry (boxed) proposed to occur as a consequence of these events.



Partial evaporation results in the deposition of the least-soluble salts over a wide area, and further evaporation deposits the most-soluble salts in smaller, lower-lying areas.

After complete evaporation, impact or geothermal heating results in thermal metamorphosis of the evaporite layer, and the generation of feedstock precursor salts (in bold).

$$(Na,K)_{4}[Fe(CN)_{6}] \xrightarrow{700 \text{ °C}} 4(Na/K)CN + Fe(CN)_{2}$$

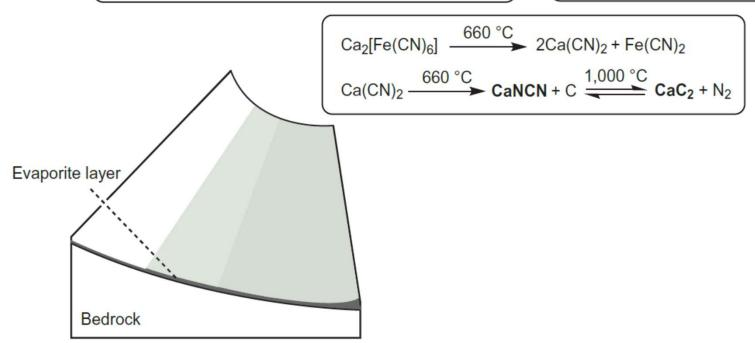
$$3Fe(CN)_{2} \xrightarrow{700 \text{ °C}} Fe_{3}C + 5C + 3N_{2}$$

$$Fe(CN)_{2} \xrightarrow{700 \text{ °C}} Fe + 2C + N_{2}$$

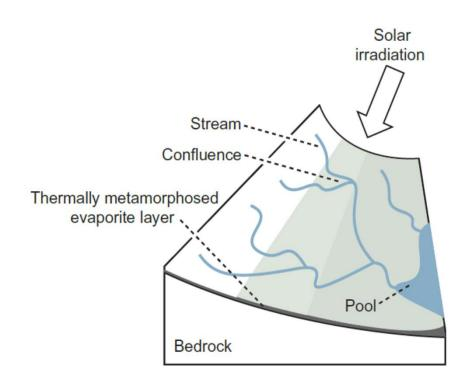
$$Mg_{2}[Fe(CN)_{6}] \xrightarrow{315 °C} 2Mg(CN)_{2} + Fe(CN)_{2}$$

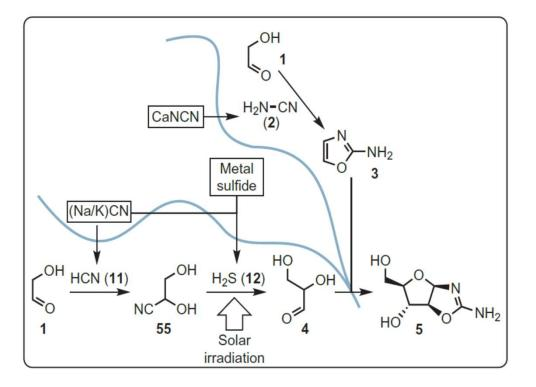
$$Mg(CN)_{2} \xrightarrow{395 °C} MgCN_{2} + C$$

$$3MgCN_{2} \xrightarrow{420 °C} Mg_{3}N_{2} + 3C + 2N_{2}$$



Rainfall on higher ground (left) leads to rivulets or streams that flow downhill, sequentially leaching feedstocks from the thermally metamorphosed evaporite layer. Solar irradiation drives photoredox chemistry in the streams. Convergent synthesis can result when streams with different reaction histories merge (right), as illustrated here for the potential synthesis of arabinose aminooxazoline (5) at the confluence of two streams that contained glycolaldehyde (1), and leached different feedstocks before merging.





Cyanosulfidic chemistry system

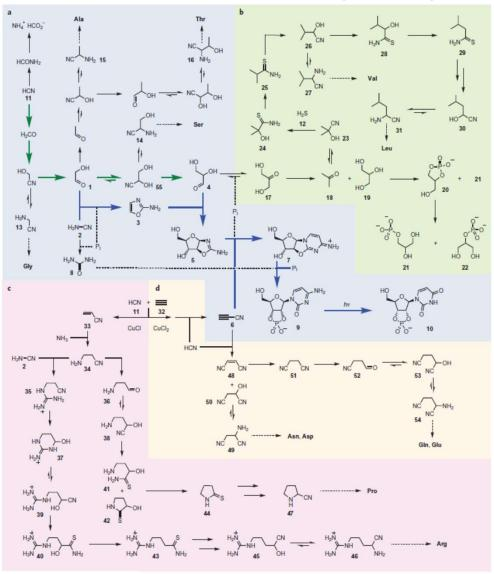


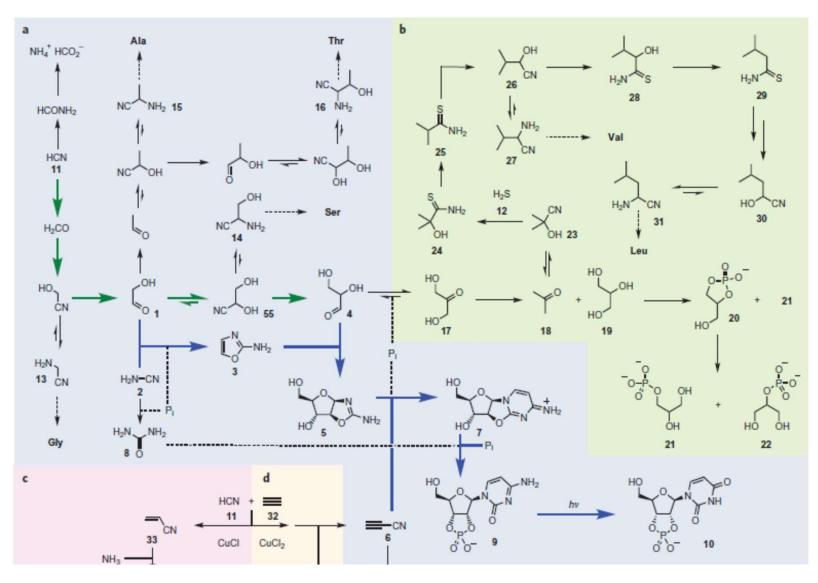
Table 1 | Yields for the part of the reaction network shown in Fig. 1b.

Conversion	Number of steps	Yield (%)	Conversion	Number of steps	Yield (%)
4 → 17	1	59	26 → 28	1	57
17 → 18 +	1	29	28 → 29	1	75
19		34			
18 → 24	2	62	26 → 29	2	43
24→ 25	1	41	29 → 30	2	66
25 → 26	2	78	30 → 31	1	42
26→ 27	1	42	19 → 21+	2	31
			22		40

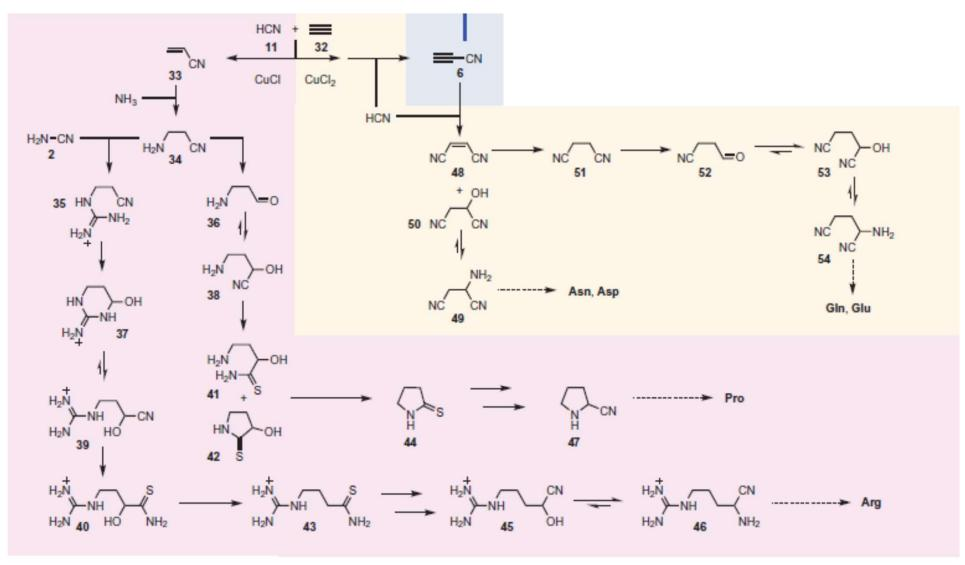
Table 2 | Yields for the parts of the reaction network shown in Fig. 1c,d.

Conversion	Number of steps	Yield (%)	Conversion	Number of steps	Yield (%)
33 → 34	1	83	38 → 41+	1	30
			42		60
34 → 35	1	55	38 → 44	2	70
34 → 37	2	77	44 → 47	2	32
34 → 36	1	45	45 → 46	1	90
37 → 39	1	77	$6 \rightarrow 48 +$	1	50
			49+		25
			50		16
37 → 40	2	~100	48 → 51	1	90
37 → 43	3	~70	51 → 52	1	89
37 → 45	5	~50	52 → 53	1	~100
36 → 38	1	~100	52 → 54	2	~70

Cyanosulfidic chemistry system



Cyanosulfidic chemistry system

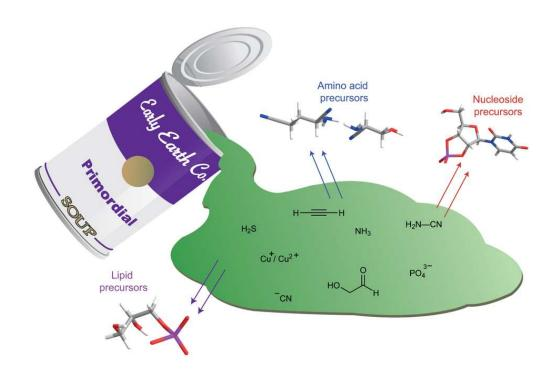


Remaining challenges of prebiotic nucleotide synthesis

Homochirality of currently known biomolecules

Prebiotic synthesis of purine nucleotides and deoxyribonucleotides

Prebiotic polymerization

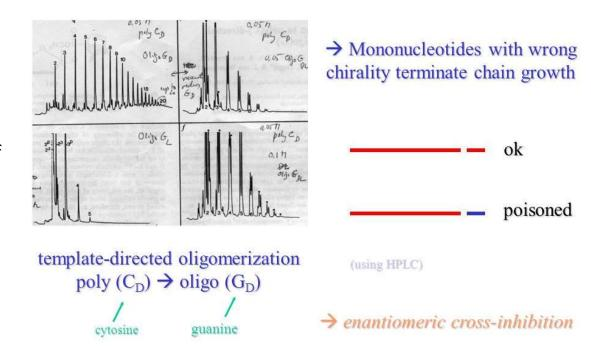


Enantiomeric excess in the cyanosulfidic chemistry

Polymerization of *D*-nucleotides is suppressed in presence of *L*-nucleotides – the problem of "enantiomeric cross-inhibition"

Incorporation of *L*-enantiomers into growing chains of *D*-oligonucleotides → families of diastereomers for each sequence → problematic development of phenotypic RNA properties

Without access to highly enantioenriched sugars, the nucleotides formed during the ,cyanosulfidic chemistry' synthesis would not lead to informational polymers capable of establishing a genetic code



Chiral amplification and the origins of homochirality

Enantioenriched aminoacids present in meteorites (up to 18 % ee *L*-isomers). Further enantioenrichment is possible by manipulation of aminoacid phase behavior:

Table 1. Enantiomeric concentration amplification of phenylalanine after two crystallizations from water

Component	Initial ee, %	Final ee, %
D	10	90.0 ± 3.7
	5	91.7 ± 1.5
	1	87.2 ± 2.0
L	10	88.3 ± 1.1
	5	88.6 ± 0.9
	1	90.9 ± 0.3

If you mix up chirality, a protein's properties change enormously. Life couldn't operate with just random mixtures of stuff,

— Ronald Breslow —

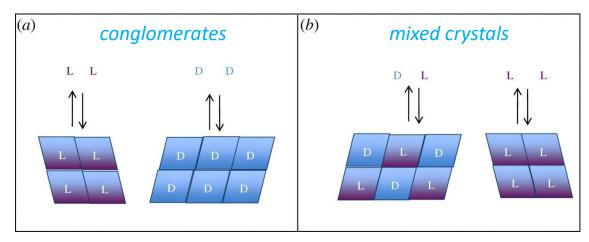
Solutions with as little as 1% enantiomeric excess (ee) of D- or L-phenylalanine are amplified to 90% ee (a 95/5 ratio) by two successive evaporations to precipitate the racemate. Such a process on the prebiotic earth could lead to a mechanism by which meteoritic chiral α -alkyl amino acids could form solutions with high ee values that were needed for the beginning of biology.

Prof. Ronald Breslow Columbia University, USA

Eutectic solutions over enantioenriched aminoacids

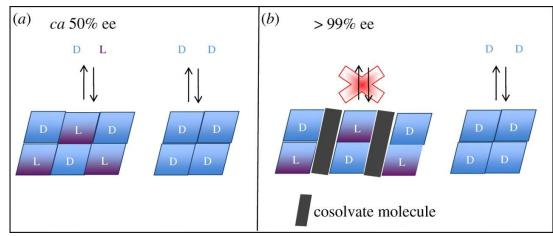
Mixtures of enantiomers can crystallize as conglomerates (a single crystal contains only molecules of one handedness) or racemates (a single crystal is racemic).

Enantioenriched mixtures give mixtures of crystals which would have the same ee value upon re-solubilization

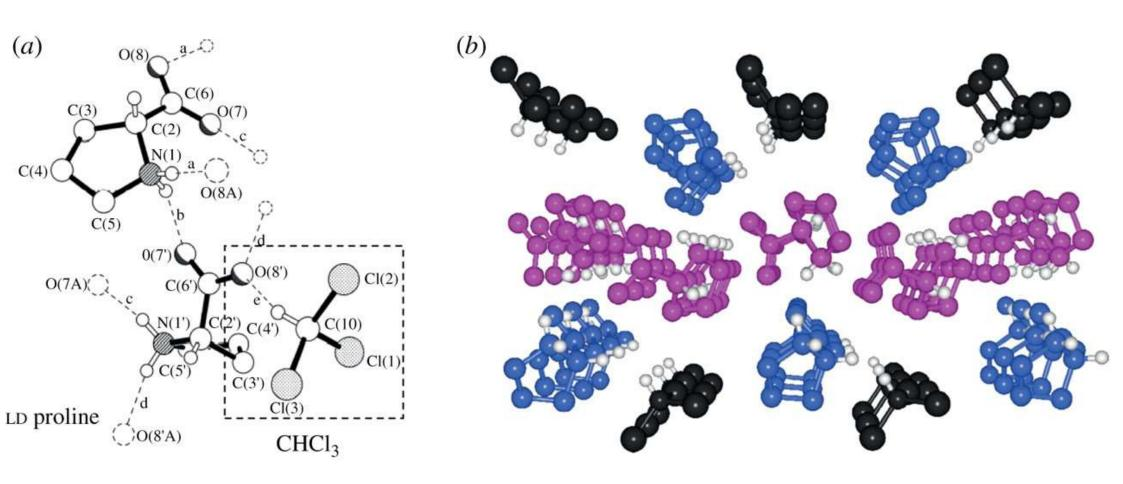


Highly enantioenriched solutions may be obtained from a small initial enantiomeric imbalance for many aminoacids, including proline, via physical amplification processes that sequester the minor enantiomer as racemic solid.

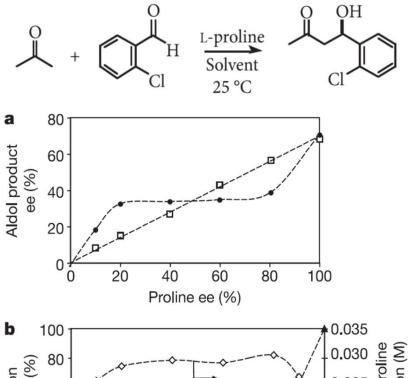
Manipulation of eutectic ee value by formation of a solvate that reduces the solubility of the racemic compound

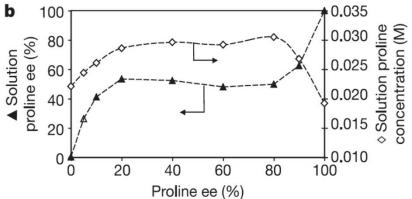


Eutectic solutions over enantioenriched aminoacids



Eutectic solutions over enantioenriched aminoacids





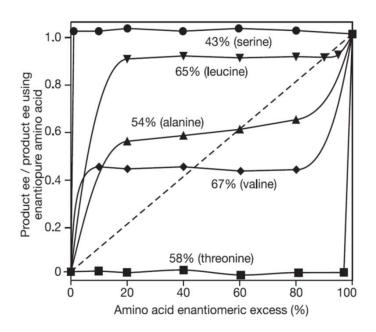


Table 1 \mid Solution enantiomeric excess at the eutectic point in water at 25 °C for selected amino acids

Amino acid	ee of solution at eutectic (%)	Amino acid	ee of solution at eutectic (%)
Threonine	0	Methionine	85
Valine	46	Leucine	87
Alanine	60	Histidine	93
Phenylalanine	83	Serine	>99

Klussmann, M., et al. Nature 2006, 441, 621-623

The recently uncovered route to activated pyrimidine nucleotides 2.

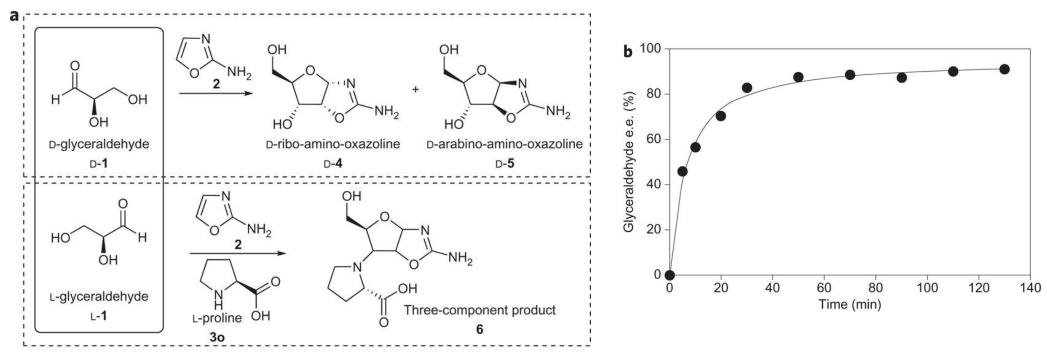
The nucleobase ribosylation problem is circumvented by the assembly proceeding through 2-aminooxazole **21**, which can be thought of as the chimera of half a pentose sugar and half a nucleobase. The second half of the pentose - glyceraldehyde **5** -and the second half of the nucleobase—cyanoacetylene **7**—are then added sequentially to give the anhydronucleoside **23**.

Phosphorylation and rearrangement of **23** then furnishes **2** (B=C), and UV irradiation effects the partial conversion of **2** (B=C) to **2** (B=U).

M. W. Powner, B. Gerland, J. D. Sutherland, *Nature* **2009**, *459*, 239–242

Cytosine-2',3'cP - step 2: pentose-amino-oxazolines

Enantiomeric excess in the cyanosulfidic chemistry



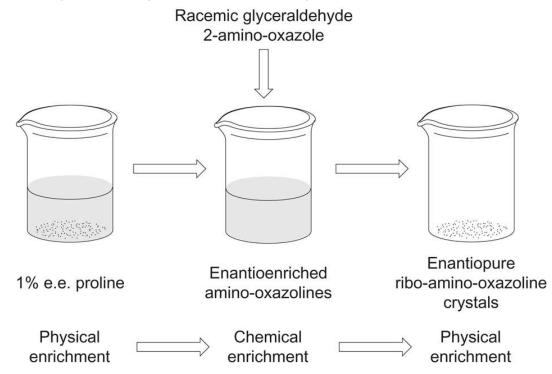
- **a**, In the presence of an enantioenriched L-proline ($\underline{30}$), the diastereoselective formation of a three-component side product ($\underline{6}$) effectively sequesters the unnatural L-glyceraldehyde ($\underline{L-1}$).
- **b**, The side reaction acts as a kinetic resolution of glyceraldehyde, giving enantiorichment of greater than 90% e.e. $\underline{D-1}$, which reacts with $\underline{2}$ to form the enantioenriched amino-oxazoline RNA precursors $\underline{D-4}$ and $\underline{D-5}$. e.e. values are $\pm 2\%$.

Enantiomeric excess in the cyanosulfidic chemistry

Table 1 \mid Formation of enantioenriched amino-oxazolines in the presence of L-amino acids.

Amino acid	Three-component product* 6	Ribose amino- oxazoline p-4 (% e.e.)	Arabinose amino- oxazoline p-5 (% e.e.)
Ala (3a)	++	8.9	8.1
Arg (3b)	++	4.1	7.3
Asn (3c)	+	1.1	0.5
Asp (3d)	+	2.1	1.4
Cys (3e)	+++	n.a.	1.4
Gln (3f)	+	1.2	1.1
Glu (3g)	+	0.8	0.1
Gly (3h)	++	-	-
His (3i)	++	7.5 (L)	8.1 (L)
lle (3j)	+	2.1	0.5 (L)
Leu (3k)	+	1.1	2.1
Lys (31)	+++	n.a.	n.a.
Met (3m)	+++	n.a.	n.a.
Phe (3n)	+++	2.5	5.4
Pro (3o)	++	55	58
Ser (3p)	+++	3.0	1.9
Thr (3q)	++	1.1	2.6
Trp (3r)	++	10.2	9.8
Tyr (3s)	+	0.5	2.6
Val (3t)	++	2.0	1.0 (L)

^{*}Yield of side product **6**: +, low; ++, medium; +++, high. n.a., no products isolated or observed by chiral LC



1% e.e. L-proline (30) is suspended in solvent (either CHCl₃ or EtOH). After equilibration, the remaining solid is removed and the solvent is evaporated from the supernatant. Racemic glyceraldehyde DL-1 and amino-oxazole 2b are then added and the mixture is dissolved in water. The ensuing reaction produces amino-oxazolines 4 and 5 in 20–80% e.e. Cooling the mixture to 4 °C induces crystallization of enantiopure ribo-amino-oxazoline crystals.

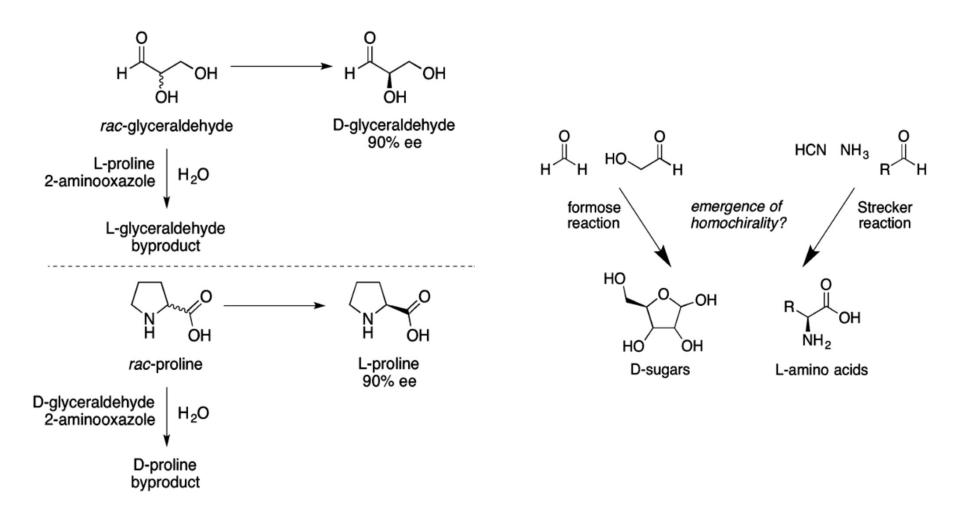


Table 2. Opposite Sense of Enantioenrichment of Phe-II for L-Sugars^a

Sugar	Phe- II e.e. (%)
L-ribose	69 (L)
L-lyxose	81 (D)
L-xylose	31 (L)
L-arabinose	43 (D)

Table 1. Enantioenrichment of Amino Acid Precursors Driven by D-Sugars (Scheme 3)^a

Sugar	Ala -II e.e.(%)	Phe-II e.e.(%)	Trp -II e.e.(%)
D-ribose HO OH OH OH	65 (D)	70 (D)	33 (D)
D-lyxose HO OH OH OH	83 (L)	83 (L)	59 (L)
D-xylose HO OH OH	45 (D)	35 (D)	11 (D)
D-arabinose HO OH OH OH	58 (L)	48 (L)	38 (L)
D-deoxyribose HO OH O	29 (D)	32 (D)	33 (D)
D-ribose + D-lyxose	45 (L)	14 (L)	18 (L)
D-ribose + D-lyxose + D-xylose + D-arabinose	47 (L)	18 (L)	20 (L)

D. G. Blackmond et al., ACS Cent. Sci., 2017, 3, 322-328

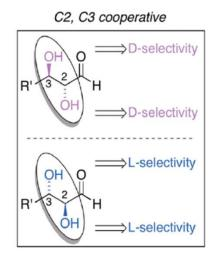
Table 3. Effect of Sugar Concentration on Phe-II ee (%) for Reaction Mediated by D-Ribose^a

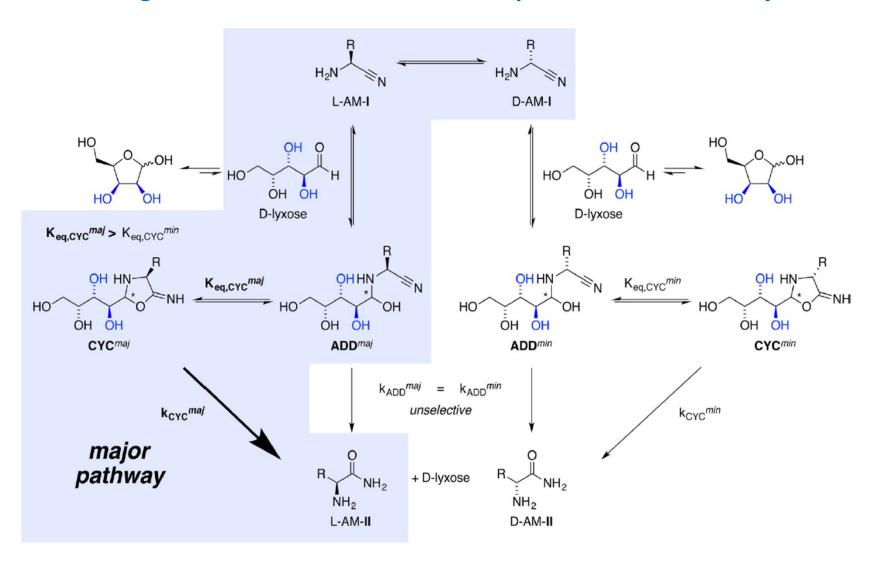
[D-ribose] (M)	D-ribose (equiv)	Phe-II e.e. (%)
0.025	0.1	9 (D)
0.050	0.2	14 (D)
0.10	0.4	23 (D)
0.25	1	43 (D)
0.5	2	43 (D)
1.0	4	41 (D)
2.0	8	42 (D)

Table 4. Effect of Solution pH on Phe-II ee (%) for Reaction Mediated by D-Ribose a

NaOH (M)	Effective pH	Temperature (°C)	Phe- II e.e. (%)
_b	7	22-24	35 (D)
_b	7	37	46 (D)
0.00010	10	22-24	36 (D)
0.00010	10	37	36 (D)

Scheme 4. Stereochemical Rationalization of Enantioenrichment by Chiral Sugars



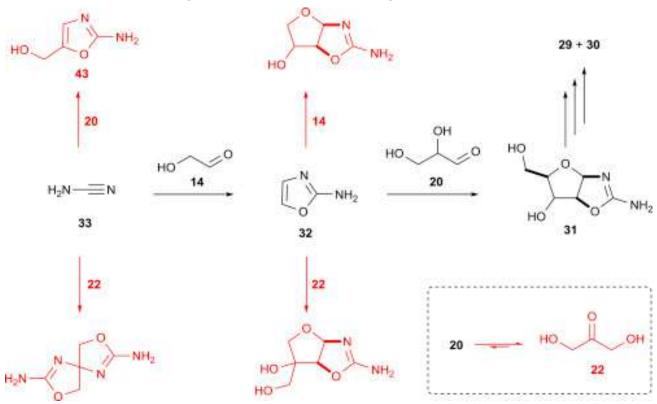


D. G. Blackmond et al., ACS Cent. Sci., 2017, 3, 322-328

Nucleoside synthesis – further development

O-----

Overcome of the Formation of Prebiotic Clutter.

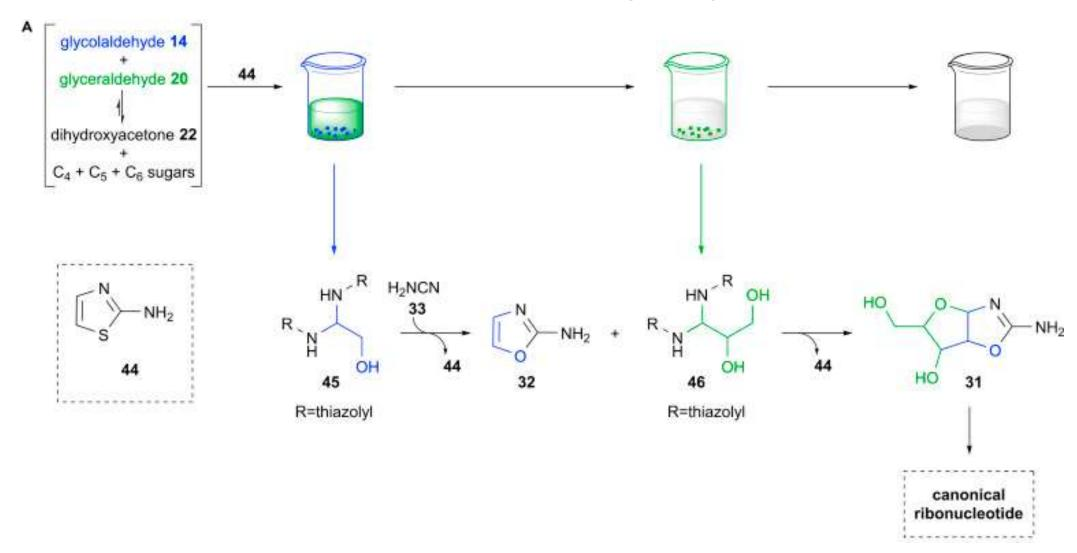


The synthesis of activated pyrimidine ribonucleotides **29** and **30** is dependent on the controlled formation of pentose aminooxazolines **31** (black), but the synthesis of **31** is wholly reliant on the ordered introduction of pure glycolaldehyde **14** (to cyanamide 33) and glyceraldehyde **20** (to 2-aminooxazole **32**) to prevent the formation of numerous deleterious byproducts (red). Ribonucleotide synthesis fails without the adherence to this order of synthetic steps.

Glyceraldehyde **20** is highly susceptible to equilibration with dihydroxyacetone **22**, especially in phosphate buffer, which results in diminishing amounts of pentose aminooxazolines **31** being formed (inset).

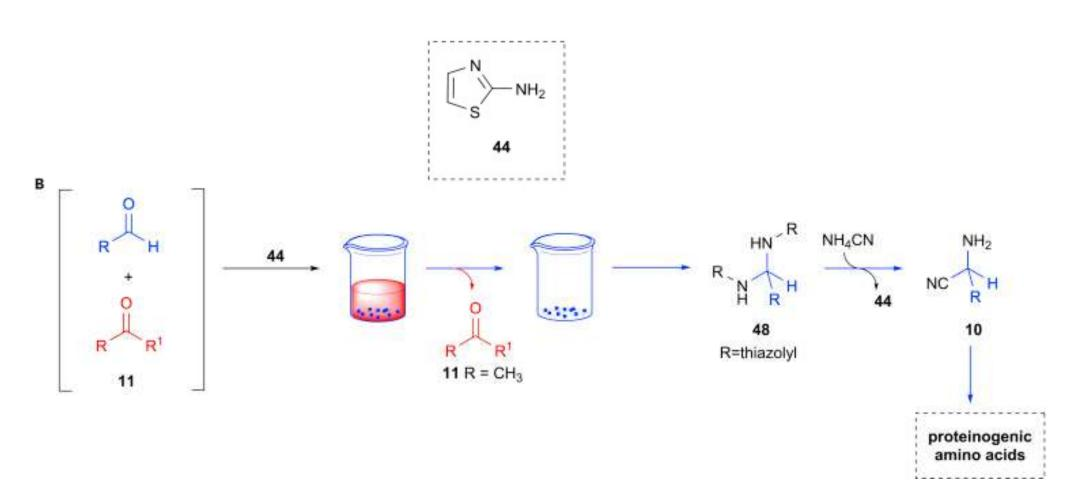
S. Islam, M. W. Powner Chem 2017, 2, 470-501

2-Aminothiazole-Controlled Aldehyde Sequestration



S. Islam, M. W. Powner *Chem* **2017**, *2*, 470-501

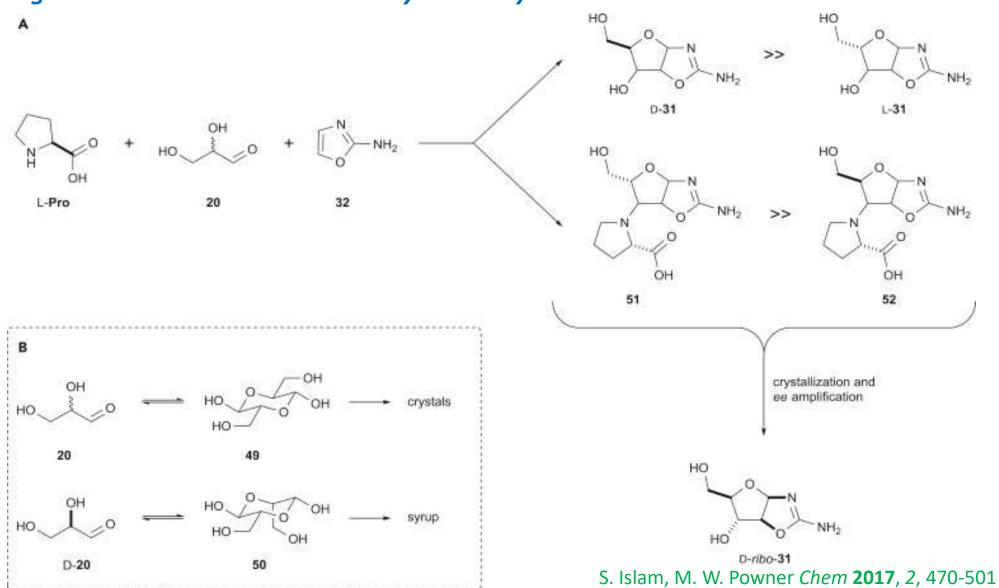
2-Aminothiazole-Controlled Aldehyde Sequestration



Systems Chemical Analysis of Amino Acid and Nucleotide Syntheses

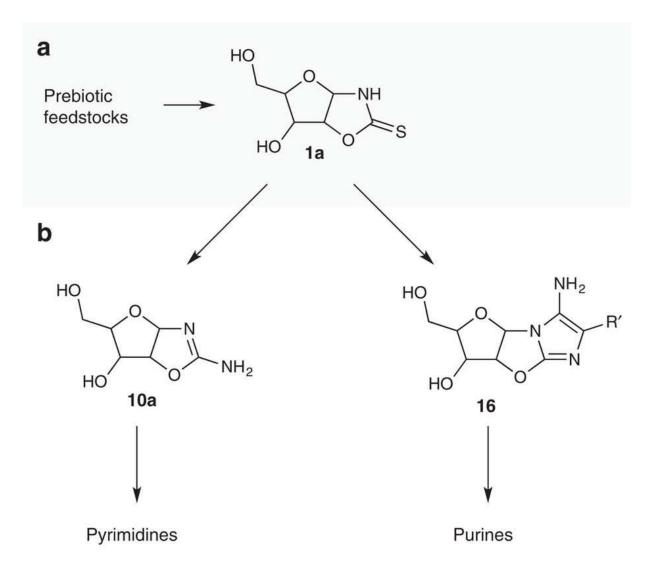
Analysis of the prebiotic amino acid and nucleotide syntheses reveal that glycolaldehyde **14**—a serine and ribonucleotide precursor—lies at a generational node between these two metabolite classes. The same analysis applied to cysteine suggested that b-mercaptoacetaldehyde **47** would be as important as glycolaldehyde **14** and that the reactivity of 2-aminothiazole **44** might have key implications for the concomitant prebiotic synthesis of amino acid and nucleotides

Strategies toward Enantio-enriched Glyceraldehyde and Ribonucleotide Precursors

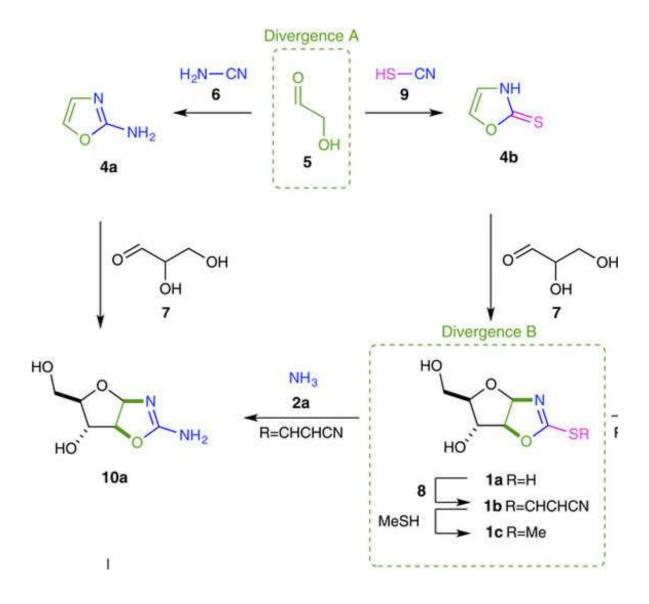


Purine nucleoside synthesis via cyanosulfidic chemistry

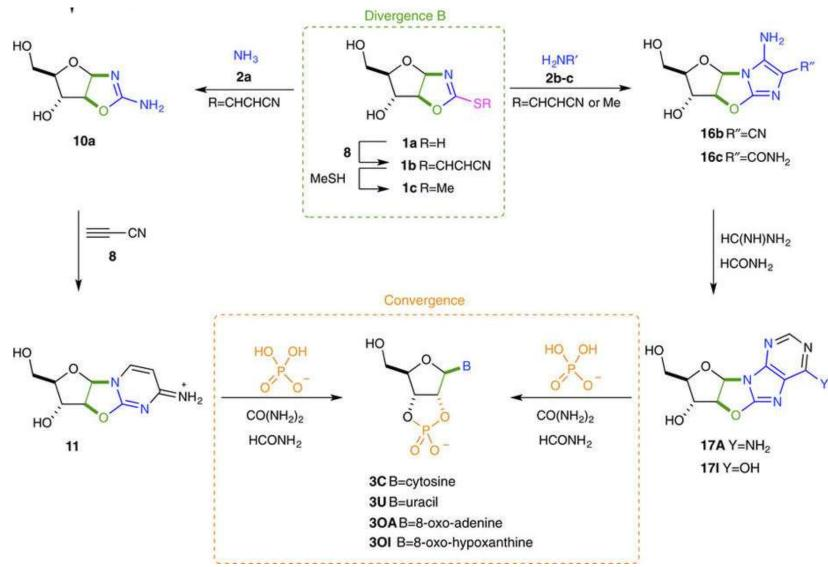
8-Oxo-purine nucleoside synthesis via cyanosulfidic chemistry



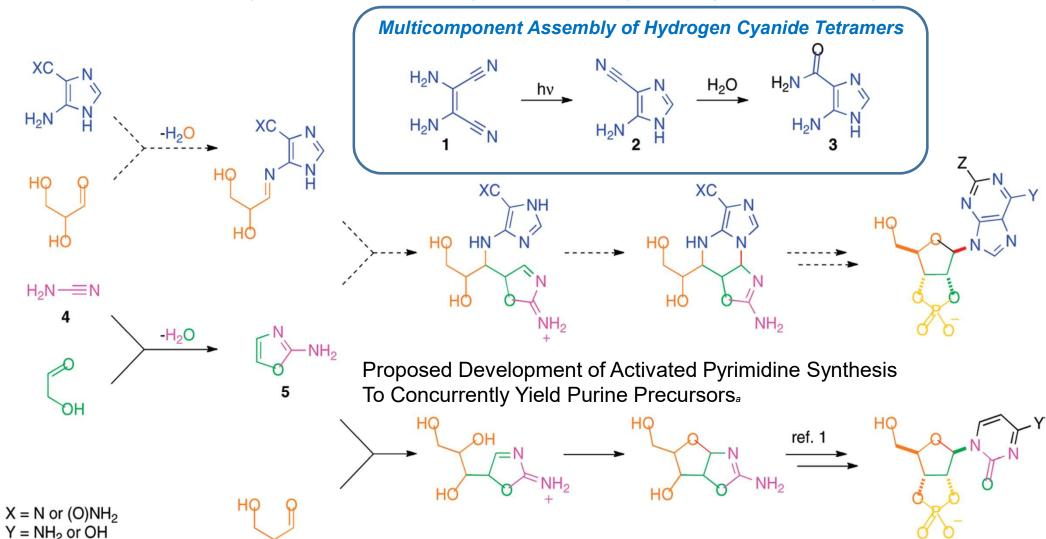
8-Oxo-purine nucleoside synthesis via cyanosulfidic chemistry



8-Oxo-purine nucleoside synthesis via cyanosulfidic chemistry



Canonical purine nucleoside synthesis via cyanosulfidic chemistry

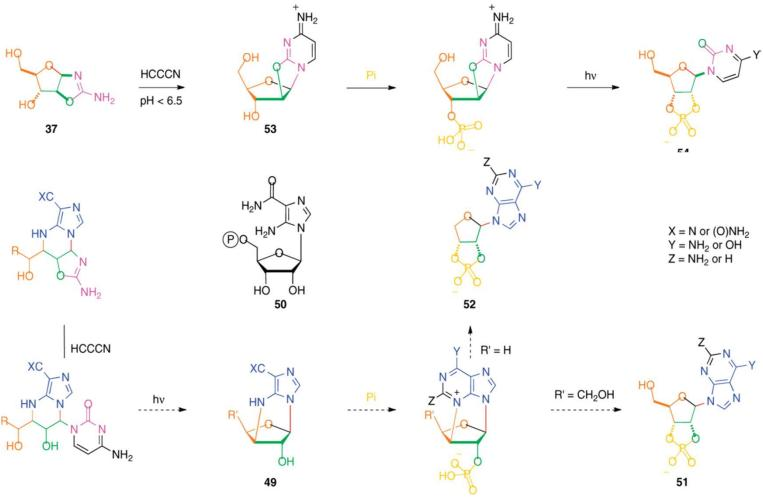


J. Am. Chem. Soc. 2010, 132, 16677-16688

 $Z = NH_2$ or H

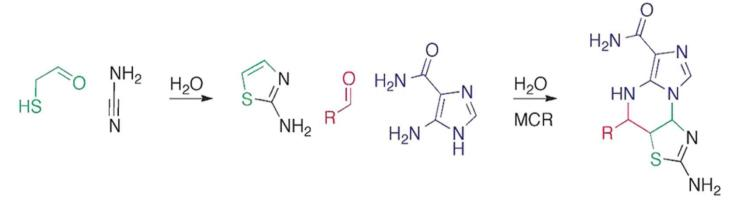
Canonical purine nucleoside synthesis via cyanosulfidic chemistry

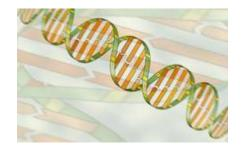
beta-Ribofuranosyl-pyrimidine nucleotide assembly and potential stepwise, regioselective beta-ribofuranosyl-purine assembly Pathway via the intermediacy of tetrahydroimidazo[1',3']-2"-aminooxazolo[1',2']-pyrimidinesa



M. W. Powner, J. D. Sutherland, J. W. Szostak J. Am. Chem. Soc. 2010, 132, 16677-16688

Prebiotic synthesis of deoxyribonucleosides

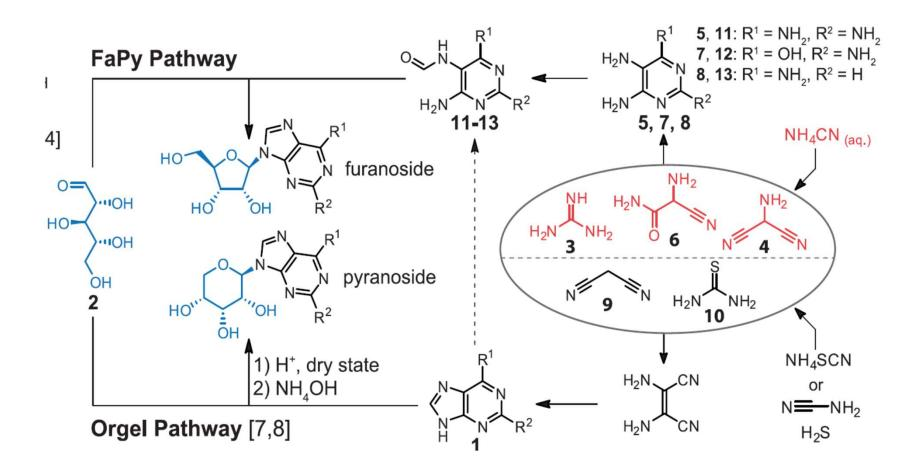




proposed multicomponent deoxyribonucleotide syntheses

Purine nucleoside synthesis - alternatives

Prebiotic synthesis of purine nucleosides -FaPY pathway




Prebiotic syntheses of aminopyrimidines

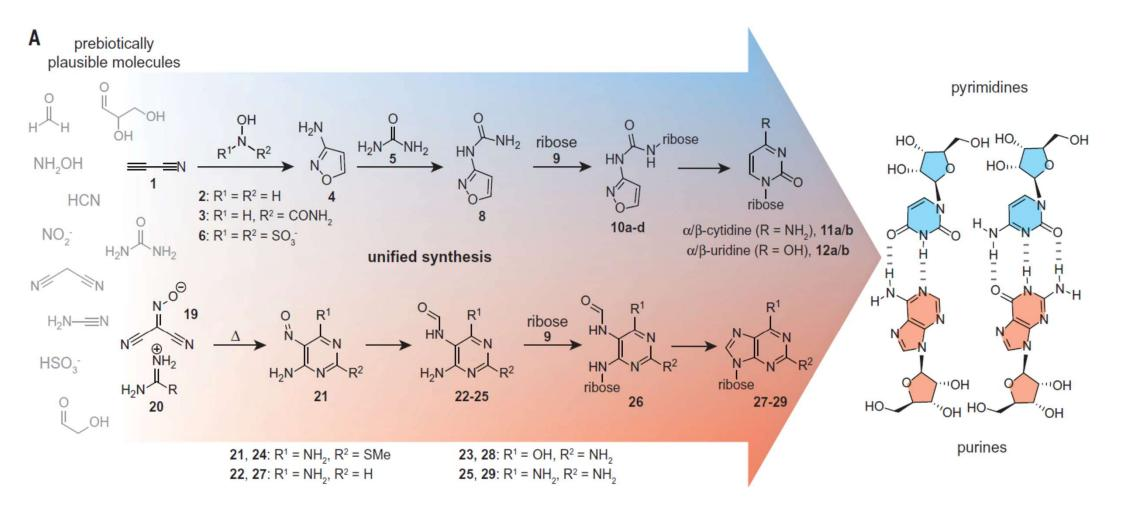
T. Carell, Nature **2016**, 352(6287), 833-836

Prebiotic synthesis of purine nucleosides -FaPY pathway

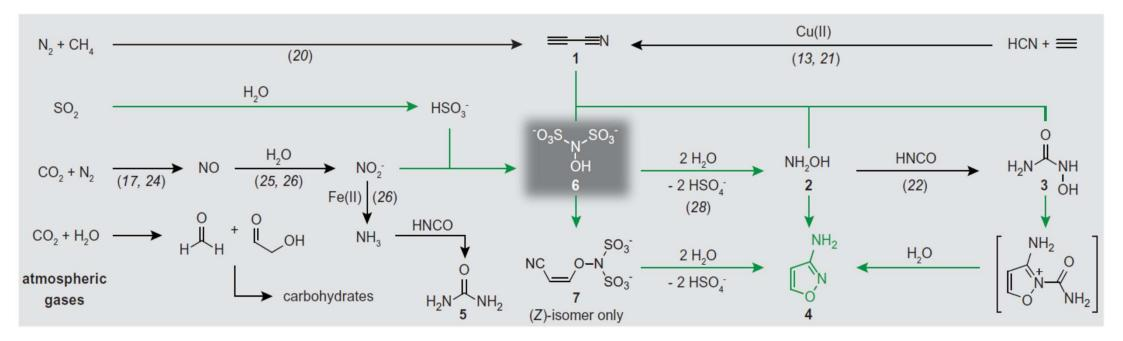
T. Carell, Nature 2016, 352(6287), 833-836

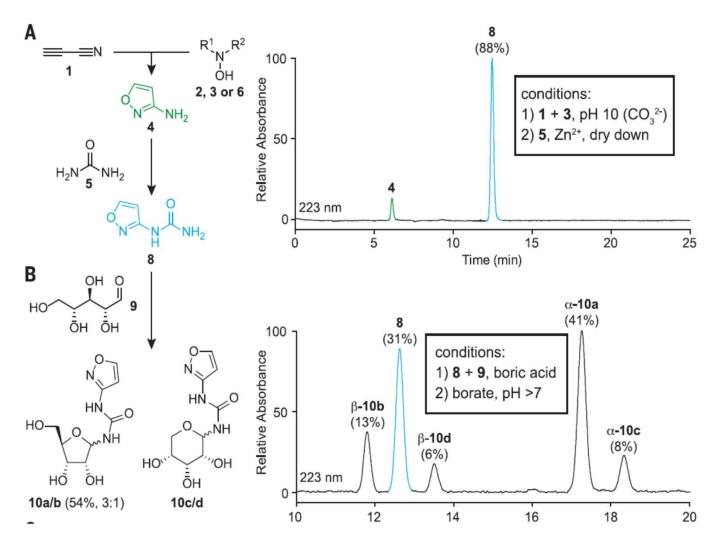
Prebiotic synthesis of purine nucleosides -FaPY pathway



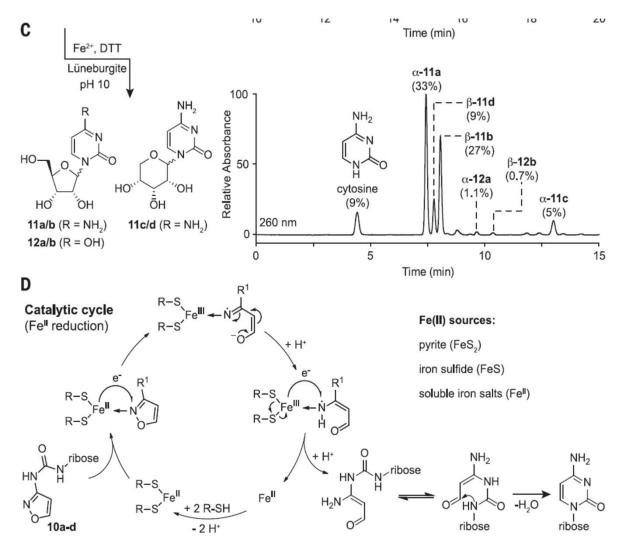


S. Becker, J. Feldmann, S. Wiedemann, ..., T. Carell, Science 2019, 366, 76-82

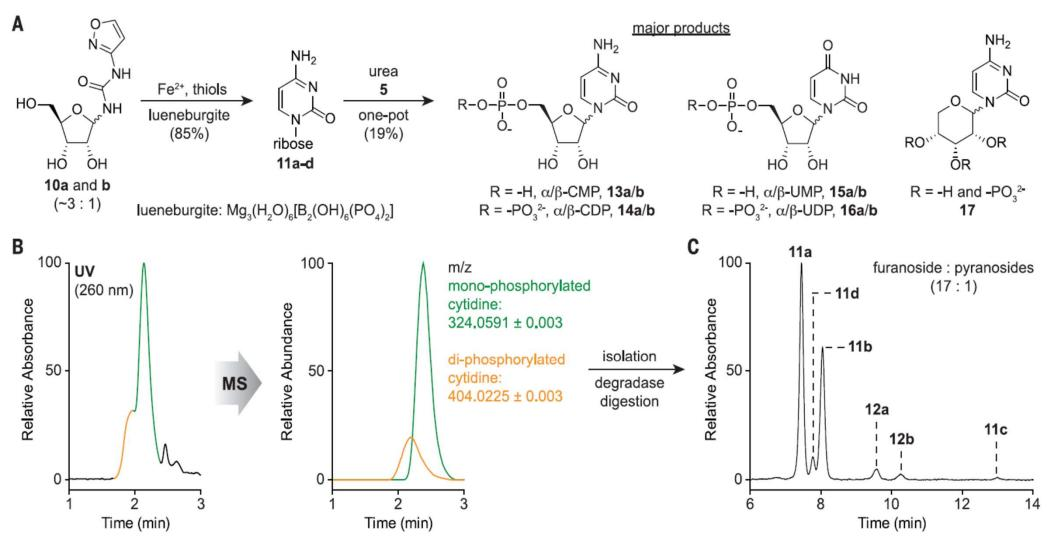




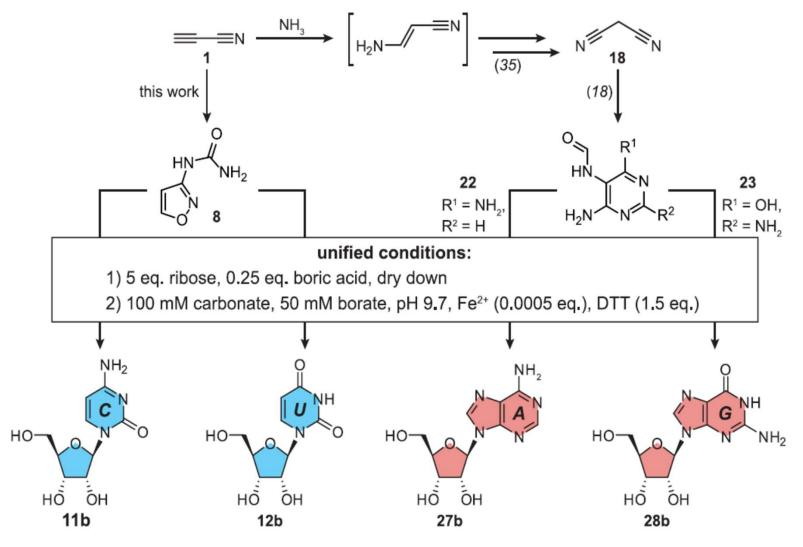
S. Becker, J. Feldmann, S. Wiedemann, ..., T. Carell, *Science* **2019**, *366*, 76-82



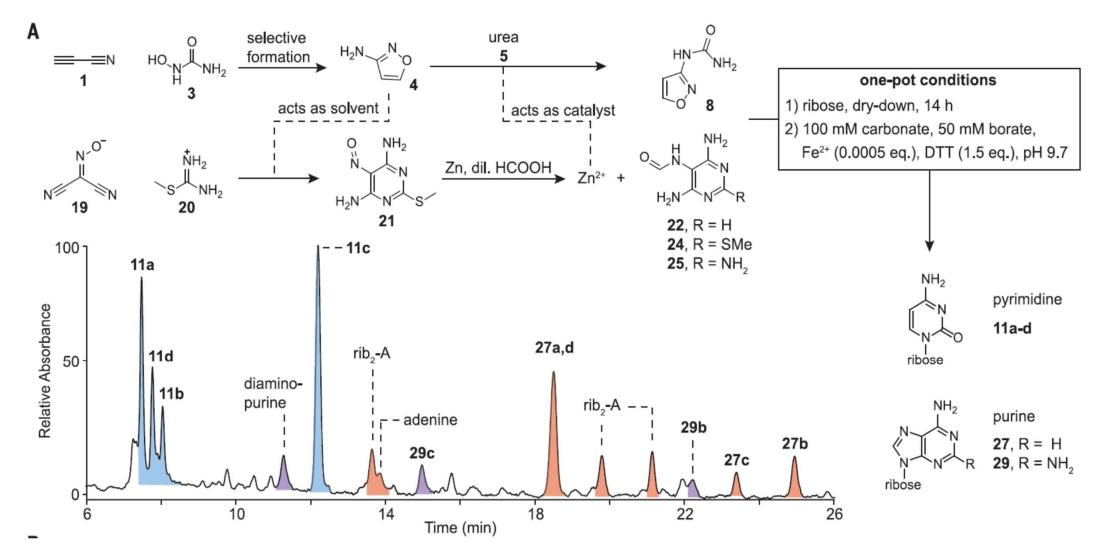
S. Becker, J. Feldmann, S. Wiedemann, ..., T. Carell, Science 2019, 366, 76-82



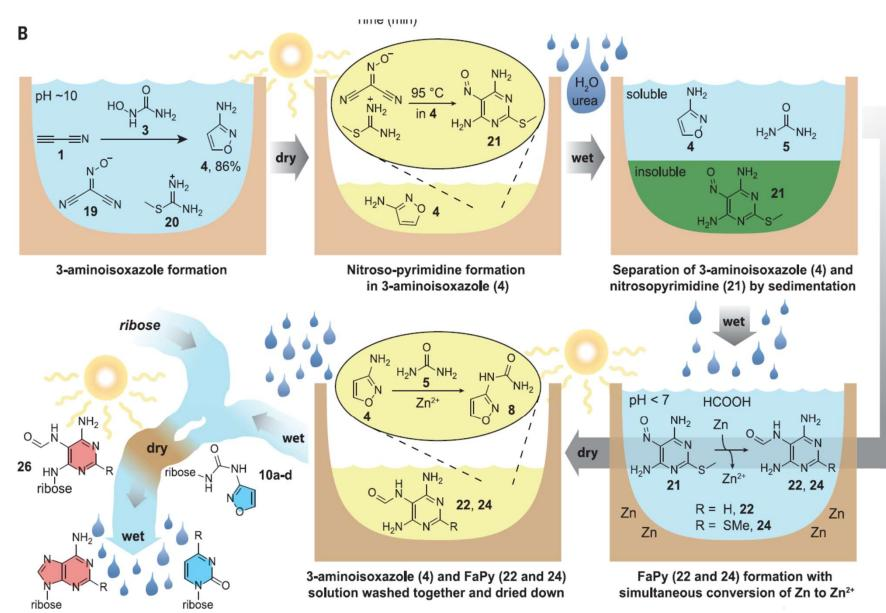
S. Becker, J. Feldmann, S. Wiedemann, ..., T. Carell, Science 2019, 366, 76-82



S. Becker, J. Feldmann, S. Wiedemann, ..., T. Carell, *Science* **2019**, *366*, 76-82



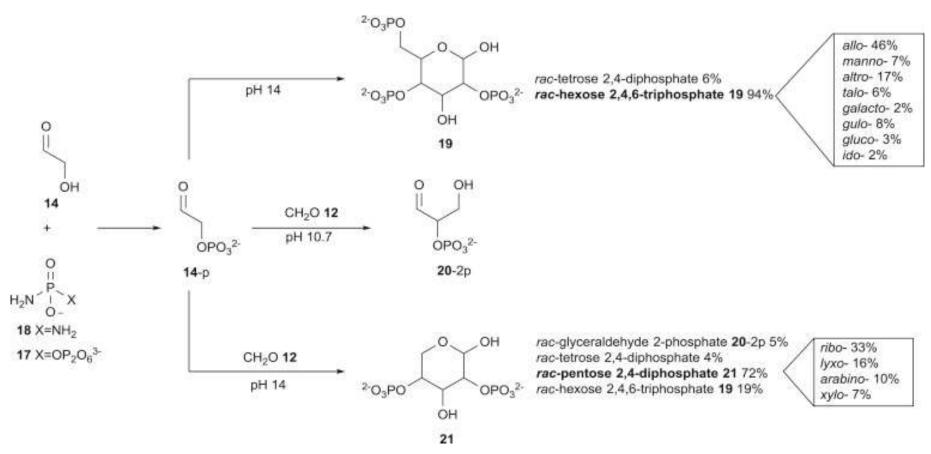
S. Becker, J. Feldmann, S. Wiedemann, ..., T. Carell, Science 2019, 366, 76-82



S. Becker, J. Feldmann, S. Wiedemann, ..., T. Carell, Science 2019, 366, 76-82

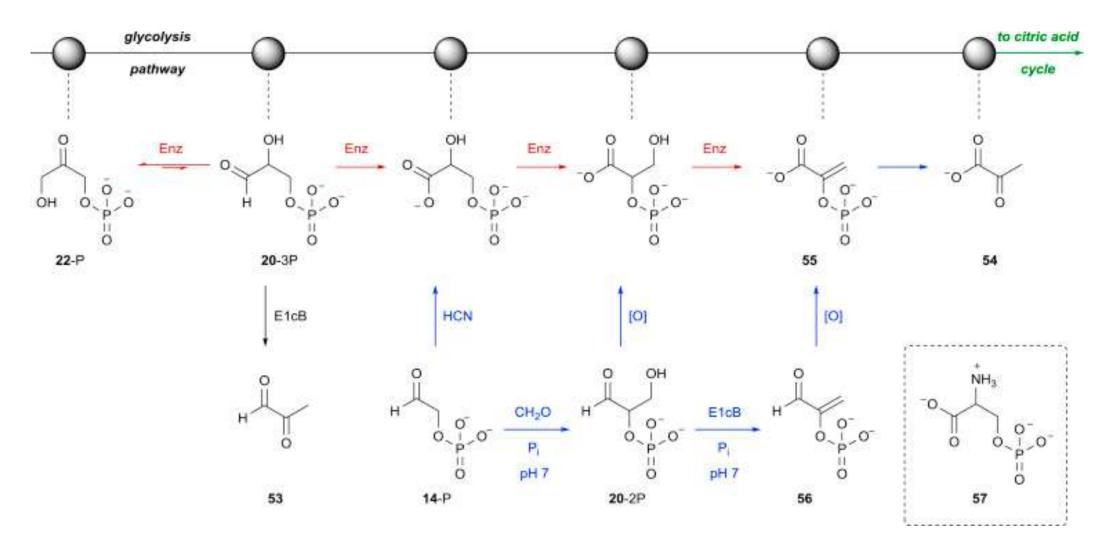
Prebiotic phosphorylations and the origins of protometabolism

Selective Phosphorylation of Glycolaldehyde and Aldol Reactions of Glycolaldehyde Phosphate



S. Islam, M. W. Powner Chem 2017, 2, 470-501

Prebiotic Reconstruction of the Triose Glycolysis Pathway by Selective a-Phosphorylation of Sugars



S. Islam, M. W. Powner *Chem* **2017**, *2*, 470-501

Prebiotic soup - summary

